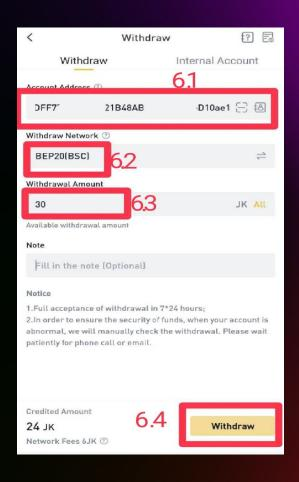


### Step 1

- Enter Metamask Application
- Choose Binance Smart Chain
- Press MetaMask Copy Address (red square under Account 1)





#### **Step 2.1**

Withdraw JK Coins from Lbank to MetaMask

Enter Lbank Application 2.Access wallet section 3.Enter Withdraw section. the "JK" Search for 5.Select BEP20(BSC) Fill information the

6.1 Paste the address that Copy from MetaMask.

6.2 Select BEP20(BSC)

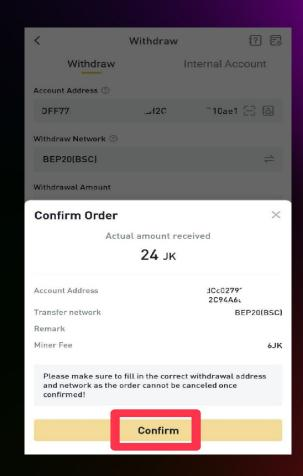
6.3 Enter the number of coins you want to transfer out.

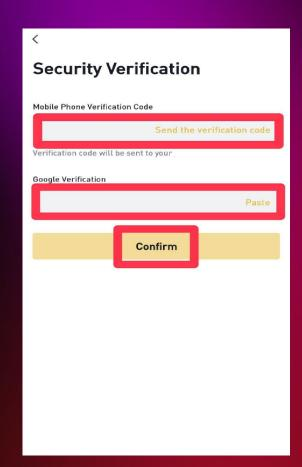
6.4 Press Withdraw



#### **Step 2.2**

Withdraw JK Coins from Lbank to MetaMask



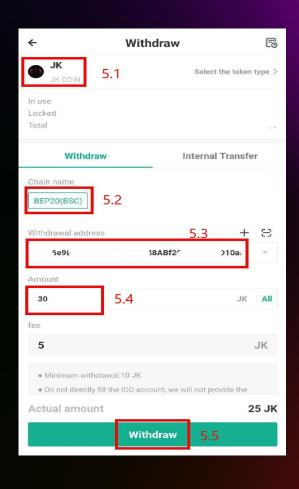


### Step 2.3

Withdraw JK Coins from Lbank to MetaMask

- Fill in the security information and press Confirm.
- Waiting for the process of transferring coins to the MetaMask destination bag for 3-15 minutes.
- Check the information and press Confirm.



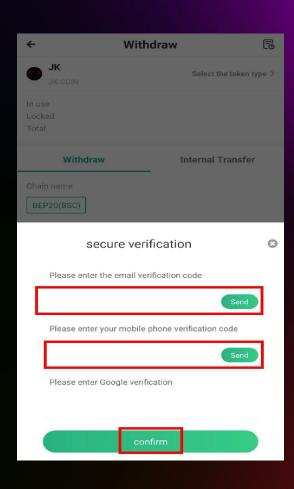


#### **Step 2.1**

1.Enter hotbit program 2.Access fund topic 3.Enter Withdraw the section. Search for "JK" Fill the information

5.1 Select Coin 5.2 Select BEP20(BSC) 5.3 Paste the address that Copy from MetaMask. 5.4 Enter the number of coins you want transfer to out. Press Withdraw to withdraw JK Hotbit MetaMask Coins from





### **Step 2.2**

Withdraw JK Coins from Hotbit to MetaMask

- Fill in the security information and press Confirm.
- Waiting for the process of transferring coins to the MetaMask wallet for 3-15 minutes.

